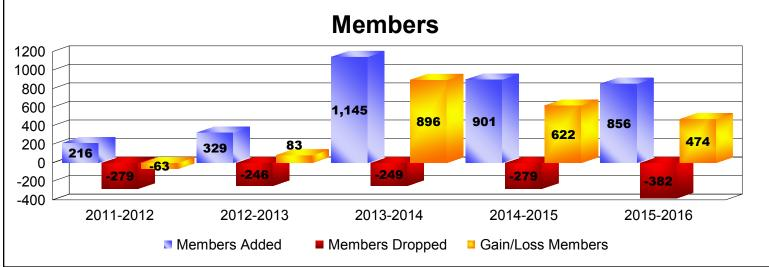
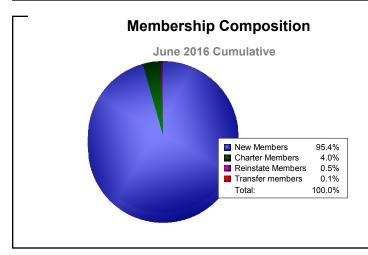
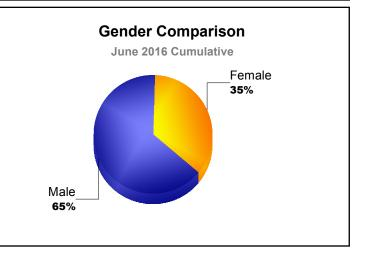
Year	New Clubs	Dropped Clubs	Gain/ Loss Clubs	New Members	Charter Members	Reinstate Members	Transfer Members	Total Member Added	Total Members Dropped	Gain/ Loss Members
2011-2012	0	-1	-1	211	0	3	2	216	-279	-63
2012-2013	3	0	3	246	78	4	1	329	-246	83
2013-2014	0	-1	-1	1138	4	1	2	1145	-249	896
2014-2015	0	0	0	890	0	3	8	901	-279	622
2015-2016	1	0	1	817	34	4	1	856	-382	474
Average	1	0	0	660	23	3	3	689	-287	402
3 2.5 2 1.5 1 0.5 0 -0.5 -1	0	-1	3	3	_01	-1	0_0	0 1	<u> </u>	
2011-2012			2012-2013 New Clubs		2013-20		2014-2015 iin/Loss Clubs		2015-2016	







MBR0065